

DESIGN-BUILD SERVICES

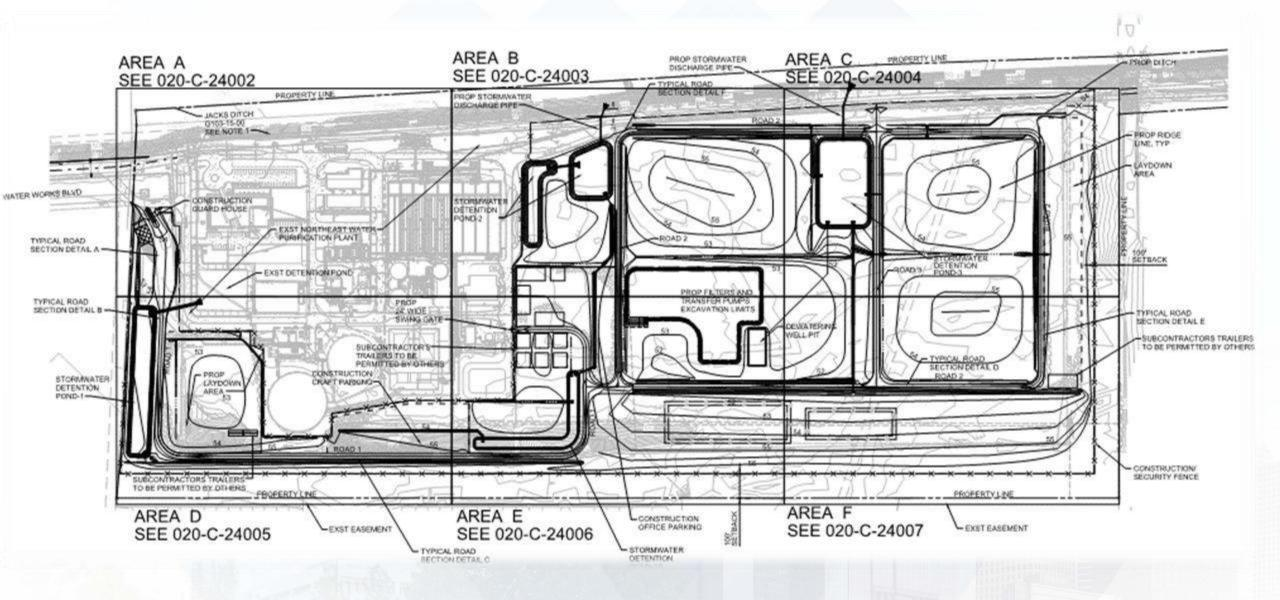
Northeast Water Purification Plant Expansion





Construction Progress – EWP 1 Site Development Oct 24, 2018

- Clearing/Grubbing near Jack's Ditch for 36in FW and 66in RW Lines
- Cutting & Grading East Areas C & F
- Laying out and installing 24in FW Pipeline Relocate
- Installing fence along east site boundary
- Final grading top of ponds





Cutting and grading East site Areas C & F




Clearing near Jack's Ditch for 36in FW & 66in RW Line Reroutes









Laying out 24in FW Pipeline Relocate





Construction Progress – EWP 4 – Raw Water Corridor

- Cutting pipeline excavation, and installing shoring system
- Installing fence in East corridor
- Tunneling in shaft
- Excavating shaft in East Corridor
- Laying 108" Pipe
- Excavating Exit Shaft in East Corridor
- Placing CLSM



Installing shrink sleeve on 108in Joints








Placing CLSM in 108in Pipe Trench




Houston Waterworks Team ՄՆՈՒՐԻՈՐՆ




Pea Gravel Placement in Tunnel



Auger Bore Launch Pit & Equipment



3D Model Scan of Shaft & Tunnel



3D Model Scan of Shaft & Tunnel





Construction Progress – EWP 2 Filter Structure & TPS

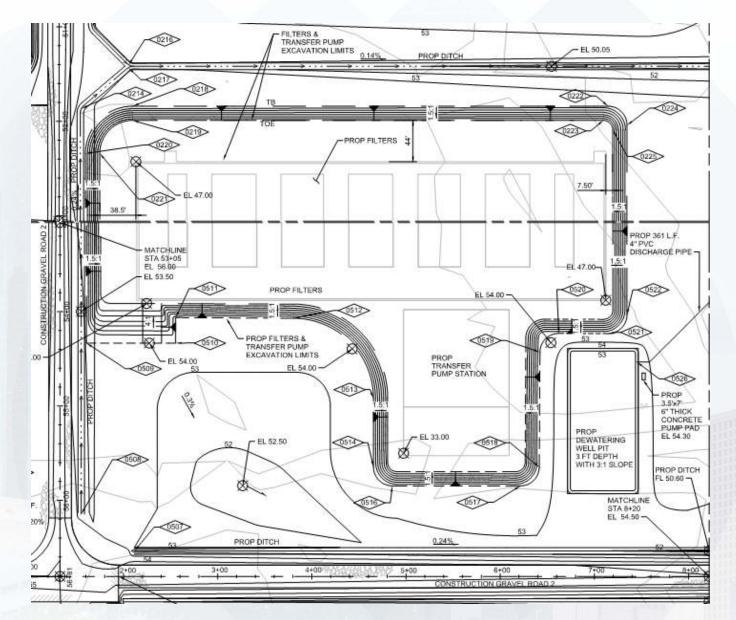
FILTER STRUCTURE:

- Excavating Interconnect vault
- Tying rebar and installing waterstop for walls
- Poured walls

TPS:

- Backfilling and compacting TPS slab
- Stripping wall forms





Pouring wall C12 and Interconnect Vault slab







Tying rebar on Interconnect vault and Stripping bypass vault forms







Forming OZW Inlet Box Slab (West)



Houston Waterworks Team []

Backfilling & Compacting TPS Slab



Backfilling & Compacting Behind TPS Retaining Wall



