



NEWPP Expansion Project MONTHLY STATUS REPORT















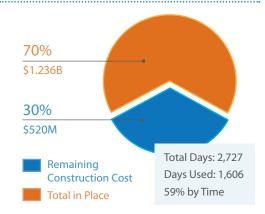
KEY PERFORMANCE INDICATORS (KPI)

Status through June 2022

//DI	5	.	0	Trend (from last			
KPI	Description	Target*	Status	update)	Notes		Actual Ahead of
Phase 1 Completion	Phase 1 (80 MGD) Substantial Completion date	Feb 20, 2023		1	HWT Progress Schedule forecasts a 3/7/23 completion (-16 days float).		Target Actual Nearing Target Actual Behind Target Status Improved From Last Period Status Declined
Phase 2 Completion	Phase 2 (240 MGD) Substantial Completion date	Jul 23, 2025		1	HWT Progress Schedule forecasts a 8/4/25 completion (-13 days float).	•	
D-B Financial Performance	D-B Authorized Amount vs. July 2019 Budget	\$1.765B			Expenditure status based on base GMP and other amounts as defined in Exhibit F of Amended and Restated Agreement.	T L	
Safety	Number of reportable events	0			6.872M hours to date. 18 OSHA recordable incidents. 0 lost time incidents.	_	From Last Period Same as Last Briefing

^{*}Includes days added via Change Order for unforeseen conditions.

CONSTRUCTION STATUS*

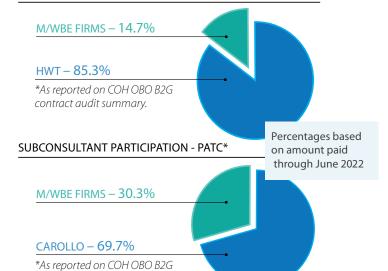


*Earned value based on current Design-Builder amount. Schedule based on duration from EWP 1 through Phase 2 Substantial Completion.

M/WBE STATUS

contract audit summary.

SUBCONSULTANT PARTICIPATION - HWT*



BUDGET SUMMARY

Status through invoice dates listed below.

	Budget ¹	Authorized Amount ^{2, 9}	Invoiced to Date ³	Invoice Date/ % Invoiced ³
Design-Builder (Houston Waterworks Team) ⁴	\$1,765,532,834	\$1,757,144,386	\$1,236,053,636	May 2022/70.3%
Project Advisor/Technical Consultant (Carollo Team) ⁵	\$95,759,349	\$89,520,497	\$58,097,584	April 2022/64.9%
Outside Legal (Hawkins Delafield and Wood)	\$2,131,590	\$1,931,590	\$1,591,995	July 2019/82.4%
City/Other ⁶	\$21,022,642	\$21,022,642	\$16,783,263	June 2021/79.8%
Management Reserve ⁷	\$88,243,764	-	-	-
TOTAL ⁸	\$1,972,690,179	\$1,869,619,115	\$1,312,526,478	

- 1. Budget as established July 2019.
- 2. Equals budget plus executed change orders/amendments less non-approved allowances less non-utilized contingency as of reporting date.
- 3. Sum total of approved invoices and City recovery costs as of Monthly Report issuance. Percentage = Invoiced/Authorized Amount.
- 4. Original budget equals initial contract amount + amendments 1-8, including allowances and contingency.
- 5. Original budget equals initial contract value + amendments/appropriations 1-6, minus adjustment per Cash Call #1.
- 6. Includes City Recovery, mitigation costs, and other miscellaneous items.
- 7. Owner's contingency used for funding approved change orders and other expenditures within Authorized Amounts column.
- 8. Does not include Houston \$75M reserve for 425 MGD rating work.
- 9. Does not include Subcontract values above \$20M allocation in BOP Sub-Alliance #9; funds are currently in dispute.

NOTEWORTHY ACCOMPLISHMENTS

- **Central Plant:** Filter media depth verification facility and equipment training 281 Filter Module 1; ongoing filter leak test and underdrain anchor install facility 282 Filter Module 2; ongoing mechanical piping testing install facility 291TPS; CMU block install facility 292 TPS; ongoing testing of process mechanical piping facilities 311 and 312 post chemical feed; ongoing process mechanical piping facilities 313 & 314 post chemical feed.
- **North Plant:** Ongoing structural, building, mechanical, and electrical work all facilities.
- Site Civil: Ongoing install overflow channel; install rebar and finish concrete driveway facility 520.
- Admin and Maintenance Buildings: Install tile; f/r/p Plaza footings.
- LREQ: Process mechanical piping install facility 601; install handrail and weir plates facility 602.
- Yard Piping: Ongoing install of pump station facilities 704 and 711; ongoing install of temporary commissioning 42-inch pipeline.
- **South Plant:** Ongoing leak test GST 362; ongoing install process mechanical and electrical facility 520 Dewatering Building; ongoing install of above ground piping and conduit terminations facility 401 HSPS.
- **Substation and Site Electrical:** Ongoing busduct, LCP and RIO install facility 520; install server rack and monitors in Admin Building; energized facility 401 HSPS.

3-MONTH LOOK AHEAD

- Recommence the performance testing of raw water pumps at the Intake Pump Station-August
- Complete punchlist work for Intake Pump Station-ongoing through September
- Install Control Room furniture and SCADA hardware in Administration Building and prepare for Phase 1 commissioning-ongoing through October
- Continue focus on chemical feed and ozone systems installation for Phase 1 North Plant-ongoing through September
- Test and commission chemical feed systems for Phase 1 Filters and Transfer Pump Station-ongoing through September
- Install Plate Settler and Mixer equipment in Phase 2A-facility 241 of North Plantongoing through September
- Continue installing storm drain piping and GST overflow channel systemsongoing through December
- Complete 120" finish water line connection to NETL-August through October
- Install Filter underdrains and TPS pumps at Phase 2 facilities-August through December
- Continue installing filter gallery piping in Phase 2 filter-ongoing through January 2023
- Continue North Plant Phase 2 concrete structure construction of Floc/ Sedimentation Basins-ongoing through March 2023
- Chemical tank installations at Phase 2 bulk storage areas in North and Central Plants continues-ongoing through November
- Commence and continue recirculating water through Phase 1 process for commissioning effort-August through February 2023




GOOD NEIGHBOR UPDATE

- Next Meeting Date: Q3 2022
- Website: https://greaterhoustonwater.com/





Facility 281 Filter Module - Media Washing and Depth Verifications



Facility 281 Filter Module - Equipment Training